

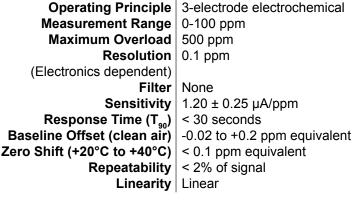


# Key Features & Benefits: • Industry leading reliability

- Industry leading reliability
- Improved performance variability

## **Technical Specifications**

### MEASUREMENT



#### ELECTRICAL

Recommended Load Resistor | 10 Ω Bias Voltage | Not required

### MECHANICAL

Housing Material ABS Weight 5g (approx.) Orientation Any

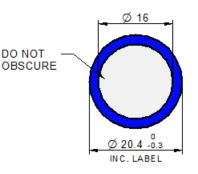
#### ENVIRONMENTAL

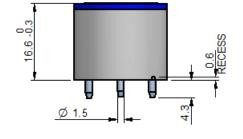
Typical ApplicationsPortable life safetyOperating Temperature Range-40°C to +50°COperating Pressure Range1 atm ± 10%Operating Humidity Range15% to 90% RH non-condensing

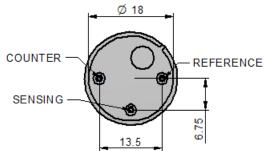
#### LIFETIME

Long Term Output Drift	< 2% signal drift / month	
Recommended Storage Temp	0 to 20°C	
Expected Operating Life		
Storage Life	6 months in sealed container	
	Standard Warranty 24 months from date of despatch	
	(This amounts to a variation of	
	condition 6 of our standard terms and	
	conditions which otherwise apply)	

# **Product Dimensions**







All dimensions in mm All tolerances ±0.15 mm unless othewise stated

#### **IMPORTANT NOTE:**

Connection should be made via PCB sockets only. Soldering to the pins will seriously damage your sensor.

All performance data is based on conditions at 20°C, 50% RH and 1013 mBar, using City Technology recommended circuitry. For sensor performance data under other conditions, refer to Operating Principles OP08 or contact City Technology.

Doc. Ref.: 4h.indd ECN I 3515 Issue 6 23rd June 2014 Page 1 of 2

### Poisoning

CiTiceLs are designed for operation in a wide range of environments and harsh conditions. However, it is important that exposure to high concentrations of solvent vapours is avoided, both during storage, fitting into instruments, and operation.

When using sensors with printed circuit boards (PCBs), degreasing agents should be used before the sensor is fitted. Do not glue directly on or near the CiTiceL as the solvent may cause crazing of the plastic.

#### **Cross Sensitivity Table**

Whilst CiTiceLs are designed to be highly specific to the gas they are intended to measure, they will still respond to some degree to various other gases. The table below is not exclusive and other gases not included in the table may still cause a sensor to react.

Gas	Concentration Used (ppm)	4H (ppm H <sub>2</sub> S)
Carbon Monoxide, CO	300	< 6
Sulfur Dioxide, SO <sub>2</sub>	5	≈ 0.5
Nitric Oxide, NO	35	< 0.4
Hydrogen, H <sub>2</sub>	10,000	< 5
Nitrogen Dioxide, NO <sub>2</sub>	5	-1

The cross sensitivity values quoted are based on tests conducted on a small number of sensors. They are intended to indicate sensor response to gases other than the target gas and do not form part of the product specification. Sensors may behave differently with changes in ambient conditions and any batch may show significant variation from the values quoted.

#### SAFETY NOTE

This sensor is designed to be used in safety critical applications. To ensure that the sensor and/or instrument in which it is used, are operating properly, it is a requirement that the function of the device is confirmed by exposure to target gas (bump check) before each use of the sensor and/or instrument. Failure to carry out such tests may jeopardize the safety of people and property.

Every effort has been made to ensure the accuracy of this document at the time of printing. In accordance with the company's policy of continued product improvement City Technology Limited reserves the right to make product changes without notice. No liability is accepted for any consequential losses, injury or damage resulting from the use of this document or from any omissions or errors herein. The data is given for guidance only. It does not constitute a specification or an offer for sale. The products are always subject to a programme of improvement and testing which may result in some changes in the characteristics quoted. As the products may be used by the client in circumstances beyond the knowledge and control of City Technology Limited, we cannot give any warranty as to the relevance of these particulars to an application. It is the clients' responsibility to carry out the necessary tests to determine the usefulness of the products and to ensure their safety of operation in a particular application.

Performance characteristics on this data sheet outline the performance of newly supplied sensors. Output signal can drift below the lower limit over time.

Doc. Ref.: 4h.indd ECN I 3515 Issue 6 23rd June 2014 Page 2 of 2

**ÍSweek** www.isweek.com Add: 16/F, Bldg. #3, Zhongke Mansion, No.1 Hi-Tech S. Rd, Hi-Tech Park South, Shenzhen, Guangdong, 518067 P.R.China Tel: + 86–755–83289069 Fax: + 86-755-83289052 E-mail: sales@isweek.com